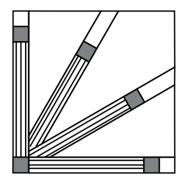
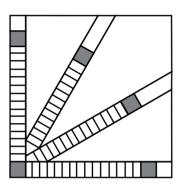
SUPPLEMENTAL: MAIN Fabric Cutting diagrams for STRIPED FABRIC

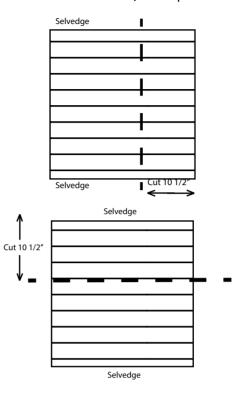
Your stripes are <u>parallel</u> to the selvedge of the fabric:

If you want your stripes to look like this:





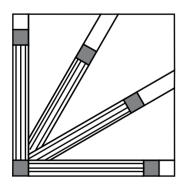
Then cut the 10 1/2" strip like this:

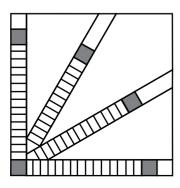


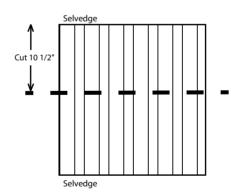
Your stripes are <u>perpendicular</u> to the selvedge of the fabric (they run fron selvedge to selvedge):

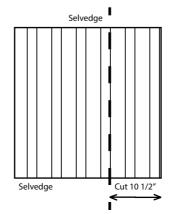
If you want your stripes to look like this:

Then cut the 10 1/2" strip like this:









Page 2